


## **OUTLINE**

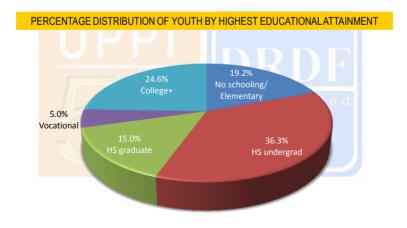
#### Part 2

- Background characteristics of the youth
  - Media exposure
  - Health and Lifestyle
- Nonsexual risk behaviors
- Sources of information about sex and reproduction
- Summary

**#YAFS4** 

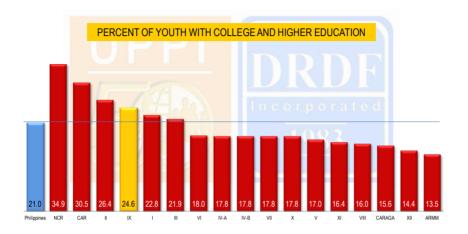


### **Education profile of Region IX youth**



Demographic Research & Development Foundation • University of the Philippines Population Institute

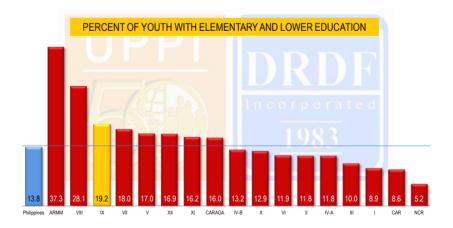
Proportion of Region IX youth with college and higher education is the 4<sup>th</sup> biggest in the country




Demographic Research & Development Foundation ● University of the Philippines Population Institute

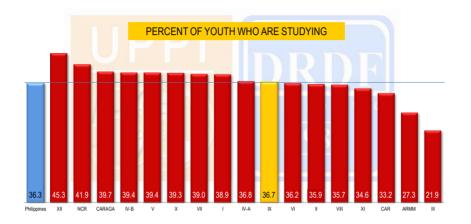
#YAF\$4

... But it also has the 3<sup>rd</sup> largest proportion of youth with basic and lower education



Demographic Research & Development Foundation • University of the Philippines Population Institute

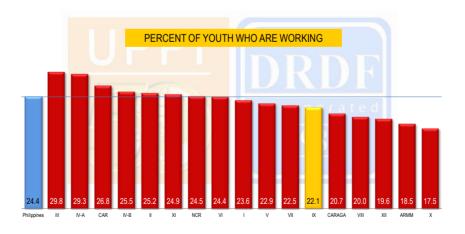




Demographic Research & Development Foundation • University of the Philippines Population Institute

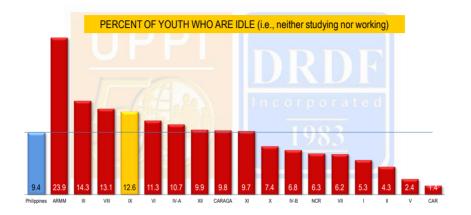
#### **#YAF\$4**

### More than 2 in 5 youth are working



Demographic Research & Development Foundation • University of the Philippines Population Institute

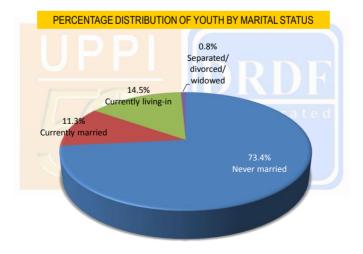
#### Region IX has the 4th highest proportion of idle youth



Demographic Research & Development Foundation • University of the Philippines Population Institute

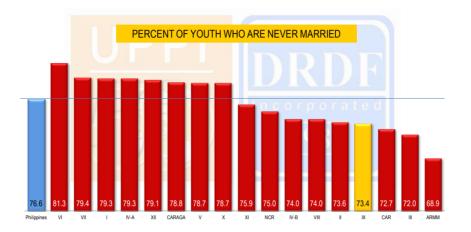
**#YAF\$4** 

### Marital status of Region IX youth



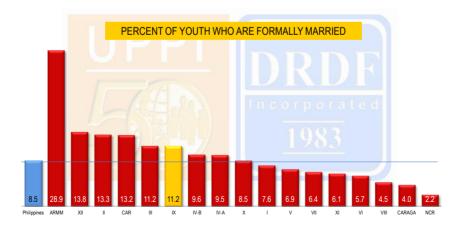
Demographic Research & Development Foundation • University of the Philippines Population Institute





Demographic Research & Development Foundation • University of the Philippines Population Institute

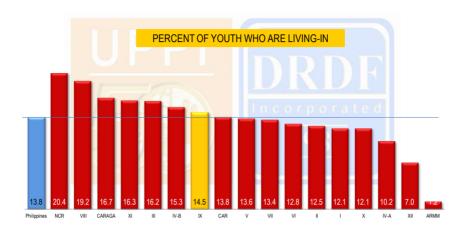
Proportion of formally married youth in Region IX is above the national average



Demographic Research & Development Foundation • University of the Philippines Population Institute

**#YAFS4** 

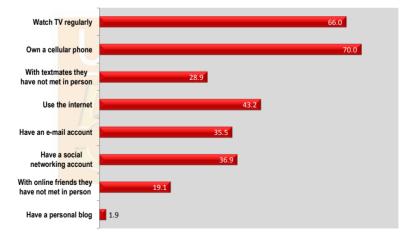




Demographic Research & Development Foundation • University of the Philippines Population Institute

## #YAF\$4

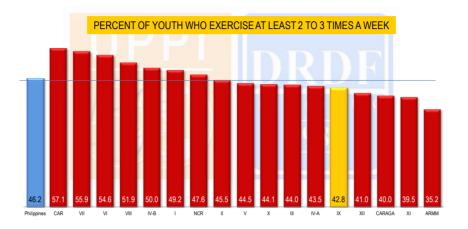
#### Region IX youth are digitally wired



Percent of youth

Demographic Research & Development Foundation • University of the Philippines Population Institute

2 in 5 Region IX youth exercise at least 2 to 3 times a week



Demographic Research & Development Foundation • University of the Philippines Population Institute

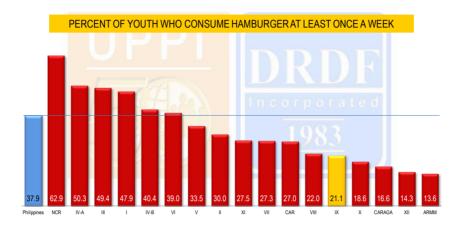
**#YAFS4** 

Region IX has the 4<sup>th</sup> biggest proportion of youth who consume instant noodles



Demographic Research & Development Foundation ● University of the Philippines Population Institute

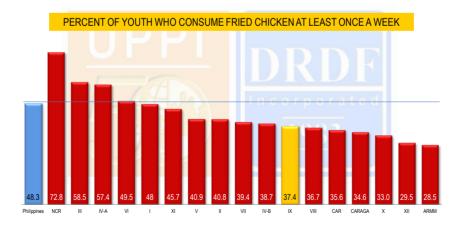
More than 1 in 5 youth consume hamburger at least once a week



Demographic Research & Development Foundation • University of the Philippines Population Institute

**#YAFS4** 

More than 1 in 3 youth eat fried chicken at least once a week



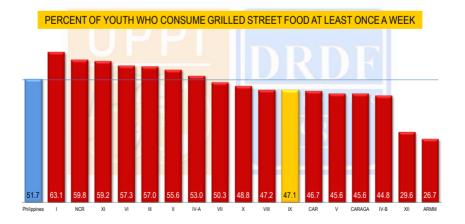
Demographic Research & Development Foundation • University of the Philippines Population Institute

4 in 10 youth eat fried street food at least once a week



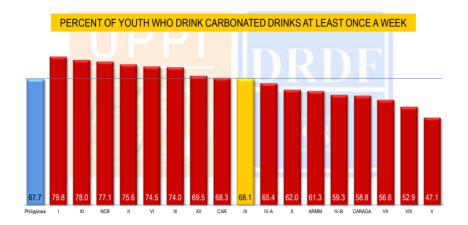
#YAF\$4

Almost half of Region IX youth consume grilled street food at least once a week



Demographic Research & Development Foundation • University of the Philippines Population Institute

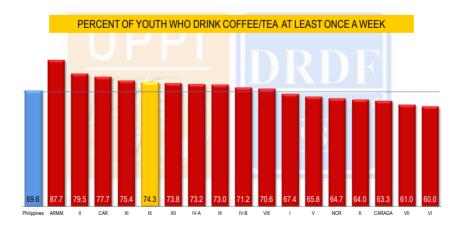
Almost 7 in 10 youth drink carbonated drinks weekly




Demographic Research & Development Foundation ● University of the Philippines Population Institute

#YAF\$4

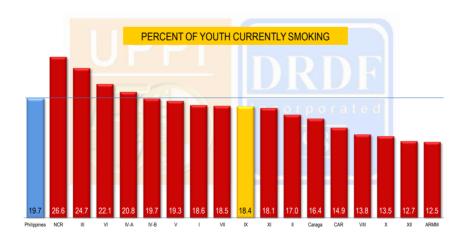
Almost 3 in 4 Region IX youth drink coffee/tea at least once a week



Demographic Research & Development Foundation • University of the Philippines Population Institute

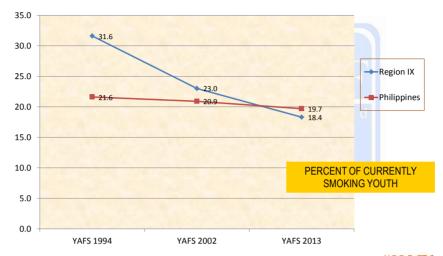


### 18 in 100 Region IX are currently smoking



Demographic Research & Development Foundation • University of the Philippines Population Institute

# The trend of the proportion currently smoking among the youth is declining



Demographic Research & Development Foundation ● University of the Philippines Population Institut

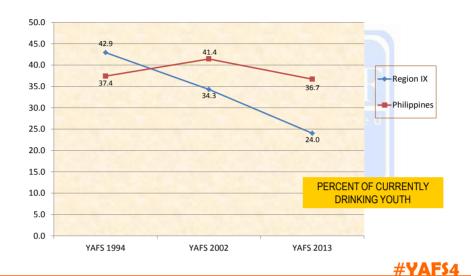
#YAF\$4

## Region IX has the 3<sup>rd</sup> smallest proportion of currently drinking youth



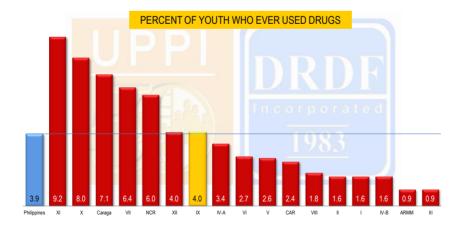
Demographic Research & Development Foundation ● University of the Philippines Population Institute





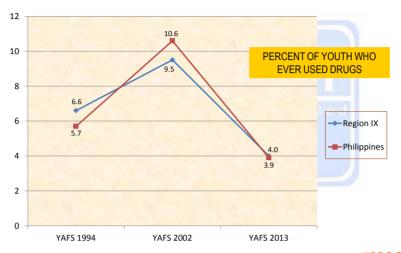
Demographic Research & Development Foundation ● University of the Philippines Population Institute

## 1 in 25 youth in Region IX has used drugs



Demographic Research & Development Foundation • University of the Philippines Population Institute

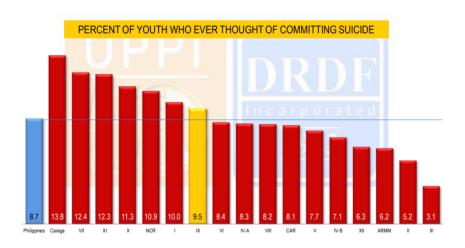
## Proportion of Region IX youth who ever used drugs is also declining



Demographic Research & Development Foundation • University of the Philippines Population Institute

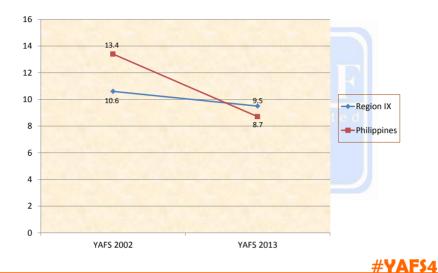
#YAF\$4

## Proportion of Region IX youth who ever thought of committing suicide is above the national average



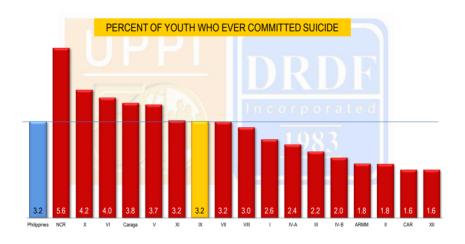
Demographic Research & Development Foundation ● University of the Philippines Population Institute

## Between 2002 and 2013, the proportion of youth who ever thought of committing suicide declined



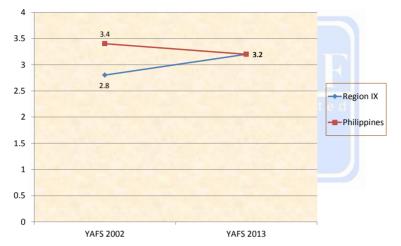
Demographic Research & Development Foundation ● University of the Philippines Population Institute

## 3 in 100 Region IX youth have attempted to commit suicide



Demographic Research & Development Foundation ● University of the Philippines Population Institute

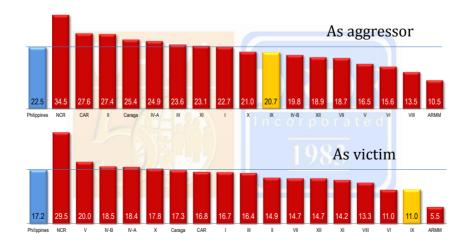
## Percent who attempted to commit suicide in the past decade increased in Region IX



Demographic Research & Development Foundation ● University of the Philippines Population Institut

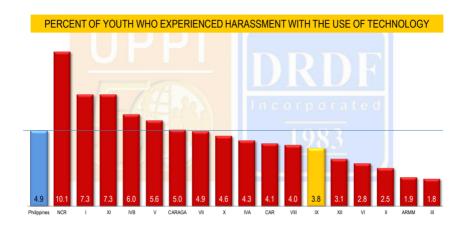
**#YAF\$4** 

Proportion of Region IX youth who physically hurt someone is below the national level; the proportion of who were physically hurt by someone is the 2<sup>nd</sup> smallest in the country



Demographic Research & Development Foundation • University of the Philippines Population Institute

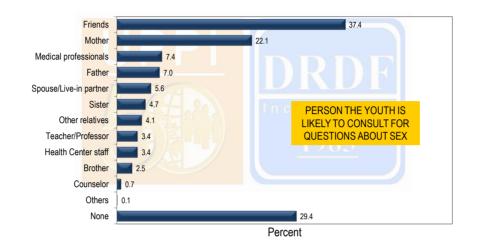
# Almost 4 in 100 youth have experienced harassment with the use of technology





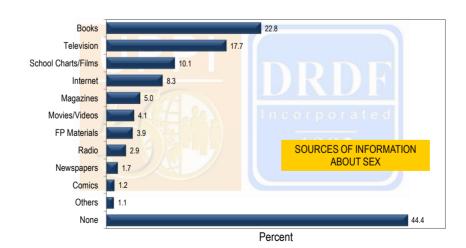


Friends and mothers are the persons most Region IX youth will consult if they have questions about sex; 3 in 10 will consult no one



Demographic Research & Development Foundation • University of the Philippines Population Institute

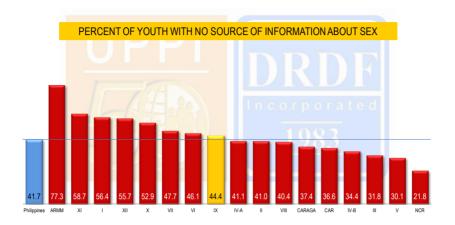
More than 2 in 5 Region IX youth do not have any source of information about sex



Demographic Research & Development Foundation • University of the Philippines Population Institute

#YAF\$4

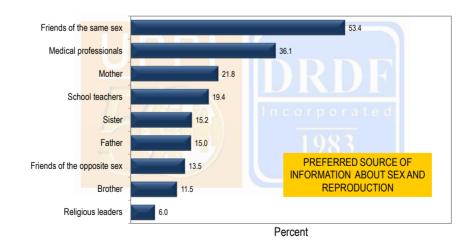
44 in 100 Region IX youth have no source of information about sex



Demographic Research & Development Foundation • University of the Philippines Population Institute

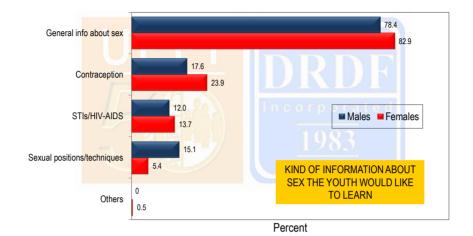
#YAF\$4

Friends of the same sex, medical professionals and mothers are Region IX youth's most preferred sources of information about sex and reproduction



Demographic Research & Development Foundation • University of the Philippines Population Institute

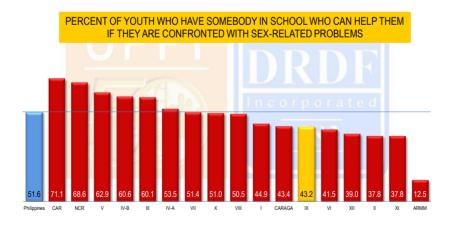
Region IX youth would like to learn general information about sex the most; more males would rather learn sexual positions and techniques than be informed about STIs



Demographic Research & Development Foundation • University of the Philippines Population Institute

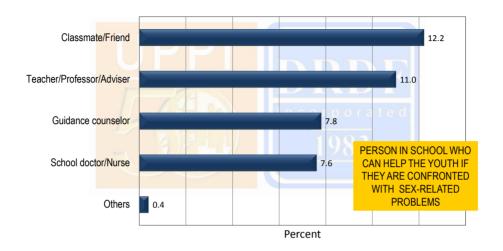
**#YAF\$4** 

43 in 100 youth reported that they can find help in school regarding sex-related problems



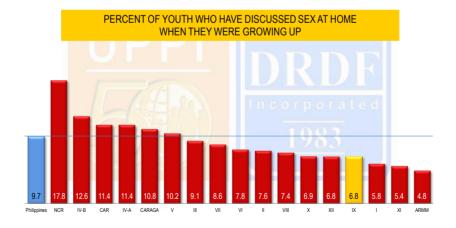
Demographic Research & Development Foundation • University of the Philippines Population Institute

Most Region IX youth identified their classmates/friends as the ones at school who can help them if they have any sex-related problem



Demographic Research & Development Foundation • University of the Philippines Population Institute

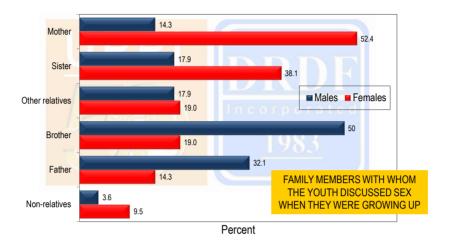
Only 7 in 100 Region IX youth have discussed sex at home while growing up



Demographic Research & Development Foundation ● University of the Philippines Population Institute

#YAF\$4

Most discussions of sex at home are between mothers and daughters, brothers, sisters, and fathers and sons



Demographic Research & Development Foundation . University of the Philippines Population Institut

**#YAFS4** 

### **SUMMARY**

- Profile of Region IX youth:
  - Average education profile
    - 24.6% of youth who have at least some college education
    - 19.2% have elementary or lower education
    - 36.7% are studying
  - % working is below the national average (22.1%)
  - 12.6% are idle
  - Has the 5<sup>th</sup> highest % of youth who are formally married (11.2%)
  - % living-in (14.5) exceeds the % who are formally married

#YAF\$4

### **SUMMARY**

- Media exposure of the Region IX youth
  - high use of new information technology
    - 70% own a cellular phone
    - 43.2% use the internet
    - 36.9% have an e-mail or a social networking account
    - More than a quarter have online friends whom they have not met personally (28.9%)
- 42.8% of youth in Region IX exercise 2-3 times a week
- Region IX youth are high consumers of unhealthy foods and drinks

#YAF\$4

Demographic Research & Development Foundation • University of the Philippines Population Institute

### **SUMMARY**

- Non-sexual risk behaviors of Region IX youth:
  - % of youth who are into certain vices are declining:
    - % currently smoking: 18.4
    - % currently drinking: 24.0
    - % who ever used drugs: 4.0
  - Above-average albeit decreasing % of youth who have thought of committing suicide.
  - Rise in the % of youth who attempted suicide. Such pattern is opposed to the declining rate at the national level.
  - Relatively low proportion of youth who have experienced harassment using technology

**#YAF\$4** 

### **SUMMARY**

- Sources of information about sex of Region IX youth:
  - 44.4% of young people do not have any source of information about sex
  - Friends (particularly of the same sex), medical professionals and mothers are the youth's preferred sources of information about sex and reproduction.
  - Only 43.2% of youth have someone at school who can help them regarding sex-related problems
  - Very little discussion about sex at home (6.8%), the 4<sup>th</sup> lowest in the country.
  - Most female youth discussed sex at home with their mothers & sisters while the males with their brothers & fathers.

#YAF\$4



